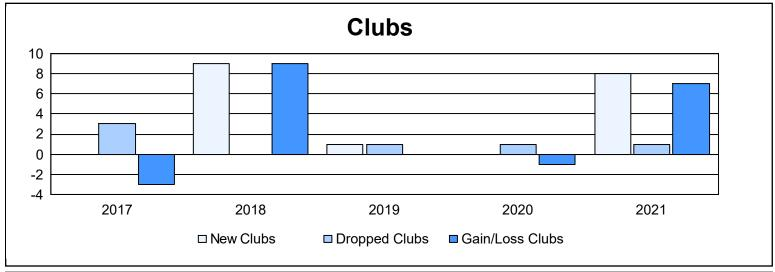
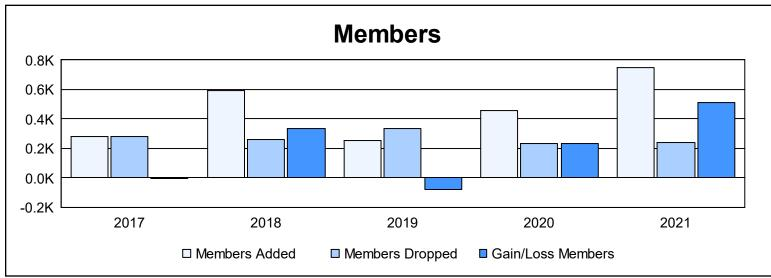
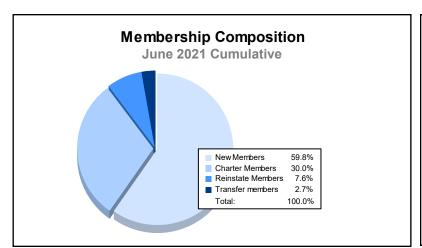
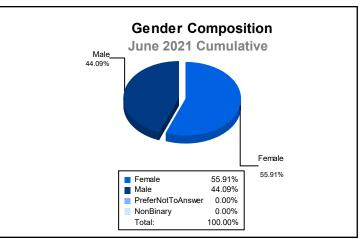
District 301D2 As of June 2021 Cumulative

Year	New Clubs	Dropped Clubs	Gain/ Loss Clubs	New Members	Charter Members	Reinstate Members	Transfer Members	Total Member Added	Total Members Dropped	Gain/ Loss Members
2016-2017	0	3	-3	233	12	25	9	279	282	-3
2017-2018	9	0	9	345	229	5	15	594	258	336
2018-2019	1	1	0	201	45	4	2	252	333	-81
2019-2020	0	1	-1	374	34	51	1	460	230	230
2020-2021	8	1	7	449	225	57	20	751	242	509
Average	4	1	2	320	109	28	9	467	269	198









MBR0065 Page 2 of 2 11/15/2021 2:32:09AM